


Connect LinkedIn Recruiter & Jobs to Breezy

Discover a simplified, insights-driven workflow that helps you engage more qualified candidates faster.






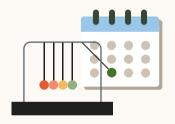
Table of Contents

Benefits	3
Packages	4
Integration availability	5
Recruiter System Connect (RSC)	6
Unified Search	10
Recommended Matches	11
ATS-Enabled Reporting	12
Apply Connect	16
Optional step	17



Spend more time on people, not process.

Discover the one integration suite that can save your team time so you can focus on what matters most — hiring the right people.



Save time

Quickly access all the information you need without switching between platforms.



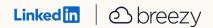
Hire qualified candidates

Attract the most qualified candidates and move them through the hiring funnel faster.



Make informed decisions

Strengthen your hiring strategy with relevant candidate insights and data-driven reports.



Integrations for all of your hiring needs

LinkedIn ATS Integrations help you stay efficient at every stage of the hiring process.



Sourcing package

Work seamlessly across Recruiter and your ATS to find qualified candidates faster.

Recruiter System Connect

Connect your ATS to LinkedIn Recruiter to access information when and where you need it, without having to switch between platforms.

Unified Search

Search and message candidates across both your ATS and the LinkedIn network directly from your ATS.

Recommended Matches

Discover candidate recommendations based on job descriptions you post in your ATS.



Reporting package

Understand your sourcing and hiring activities across your entire funnel.

ATS-Enabled Reporting

Gain insight across your end-to-end hiring funnel to optimize where you spend your time and to understand the value of all your sources, including linkedin.



Apply package

Streamline the job posting and application processes so you can focus on the most qualified candidates.

Apply Connect

Attract more applicants with a seamless candidate experience and real-time job postings, then use insights to evaluate applicants in your ATS.

Apply with LinkedIn

Let candidates apply to jobs on your career site using their LinkedIn profile information.

Whatever stage your candidates are at, Linkedln ATS Integrations can move them through the funnel faster with these packaged solutions.

Sourcing package

Recruiter System Connect - Get started ◆

- ✓ Identify which candidates are already in your ATS when searching in Recruiter
- Filter LinkedIn searches by existing ATS candidates
- Access ATS candidate history and status on Recruiter profiles
- Export limited LinkedIn profiles to your ATS
- ✓ View real-time LinkedIn profile information for candidates in your ATS
- ✓ Send messages and view LinkedIn Notes and InMail from within your ATS

Unified Search - Get started ↓

★ Search candidates across both your ATS and the LinkedIn network directly from your ATS

Recommended Matches - Get started ↓

★ Get LinkedIn candidate recommendations for jobs in your ATS

Reporting package

ATS-Enabled Reporting - Get started ↓

- ✓ Optimize your strategy with full-funnel activity insights from the Hiring Funnel Report
- Evaluate different candidate sources with the Source Report
- ✓ Understand the impact of your LinkedIn activity with LinkedIn Touch Attribution
- ✓ Use industry benchmarks to compare against industry peers


Apply package

Apply Connect - Get started ↓

- × Post jobs from your ATS to LinkedIn in real time
- ★ Allow candidates to apply to jobs from any device without leaving LinkedIn
- ✗ Get applications from LinkedIn delivered directly to your ATS
- X Incorporate screening questions from your ATS into your LinkedIn applications
- ➤ View real-time LinkedIn profiles and applicant insights in your ATS
- X Receive LinkedIn skills data about applicants
- X Send application status updates to candidates with automated notifications

Apply with LinkedIn

★ Let candidates apply to jobs on your career site using their LinkedIn profile information



Sourcing package

Recruiter System Connect (RSC)

Connect your ATS with LinkedIn Recruiter to access candidate information, boost collaboration, and view more applicant data in both Recruiter and Breezy without having to switch between platforms.

- Get the same candidate data in both Recruiter and Breezy, saving you time and keeping you up to date wherever you're working
- View a candidate's LinkedIn profile with Breezy and easily see which candidates are already in Breezy from Recruiter
- See all Recruiter notes and InMail messages in Breezy for a complete view of your candidate interactions
- Automatically create or update a profile within Breezy when a candidate responds to an InMail message
- Activate RSC to pave a path for easier activation of other powerful LinkedIn ATS Integrations



Save time now that you're connected



Connect at no additional cost



RSC is secure and GDPR compliant

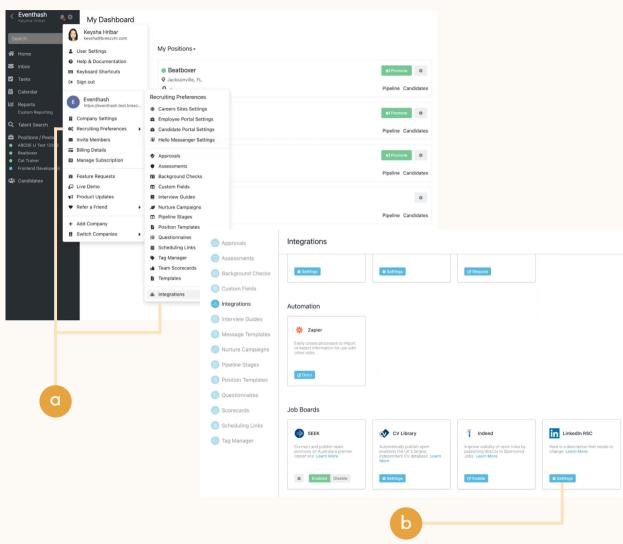


Easy setup
for administrators

Step 1 of 3 Activate RSC in Breezy.

- From your Breezy dashboard, click on the gear icon and go to "Recruiting Preferences" > "Integrations."
- b Select "LinkedIn RSC." If prompted, sign into LinkedIn.

LinkedIn ATS Integrations → Sourcing → Recruiter System Connect



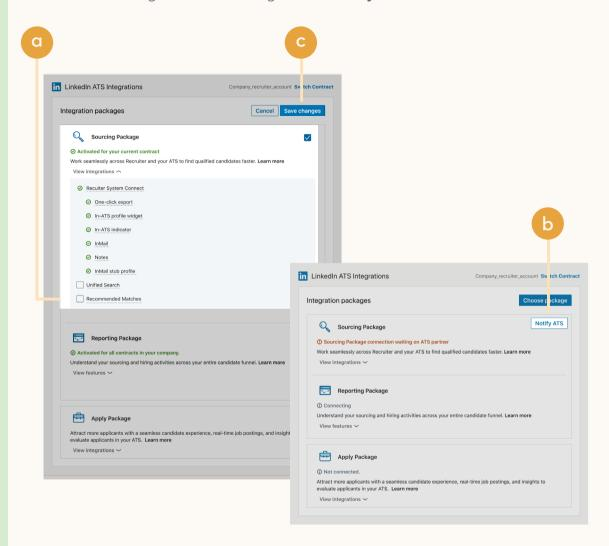
Step 2 of 3 Set up integration in Breezy.*

Admins can request to activate integrations all at once — across all packages — inside the onboarding widget.**

Please note: Default access level is contract level for sourcing packages versus company level for reporting and applicant management packages.


- b (Optional) Connection not moving fast enough? Nudge partners with a notification.
- Click "Save changes" to confirm integration activation. Your integrations will be turned on at this point.

LinkedIn ATS Integrations → Sourcing → Recruiter System Connect



^{*}Check with your ATS to ensure all features are enabled for you.

^{**}If an integration package or feature is grayed out, it's either because your ATS is not offering it at this time or you don't have the permission to adjust this package. Check with your ATS to ensure all features are enabled for you or to request an integration.

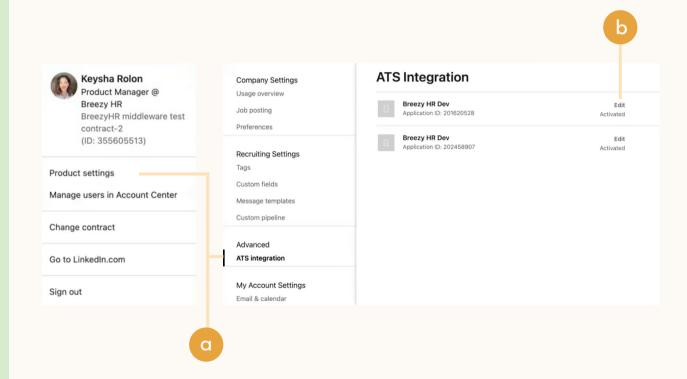



LinkedIn ATS Integrations → Sourcing → Recruiter System Connect

Step 3 of 3

Confirm RSC activation in Breezy.

- To confirm your activation, go to
 LinkedIn Recruiter and select "Product
 settings" > "ATS integration."
- b Find Breezy and click "Edit" to confirm your integrations are switched on.





Sourcing package

Unified Search

Save time by searching and sourcing from Breezy and LinkedIn simultaneously. Access Breezy candidate records not found on LinkedIn and explore LinkedIn outside your ATS, covering all your bases. Save candidates to a job and send InMail messages without leaving Breezy.

Note: You must activate <u>Recruiter System Connect (RSC)</u> to integrate Unified Search.

X This integration currently isn't available with Breezy.

Want this integration? Reach out to your Breezy rep. Or, you can let us know you're interested in this integration.




Save time with less searching



Find candidates across networks



Engage directly from Breezy



Sourcing package

Recommended Matches

Let LinkedIn do the work for you. Discover candidate recommendations based on job descriptions you post in your ATS. Save your favorite candidates, send them InMail messages, and easily archive candidates from your ATS. Matches continually improve with each use.

Note: You must activate <u>Recruiter System Connect (RSC)</u> to integrate Recommended Matches.

X This integration currently isn't available with Breezy.

Want this integration? Reach out to your Breezy rep. Or, you can <u>let us know</u> you're interested in this integration.



Get automatic recommendations



Discover qualified candidates faster



Engage directly from Breezy



Reporting package

ATS-Enabled Reporting

Gain insight across your end-to-end hiring funnel to optimize where you spend your time and understand the value of all your sources, including Linkedln. This integration is available for any customer who has activated RSC.



Gain more actionable insights



Discover valuable sources

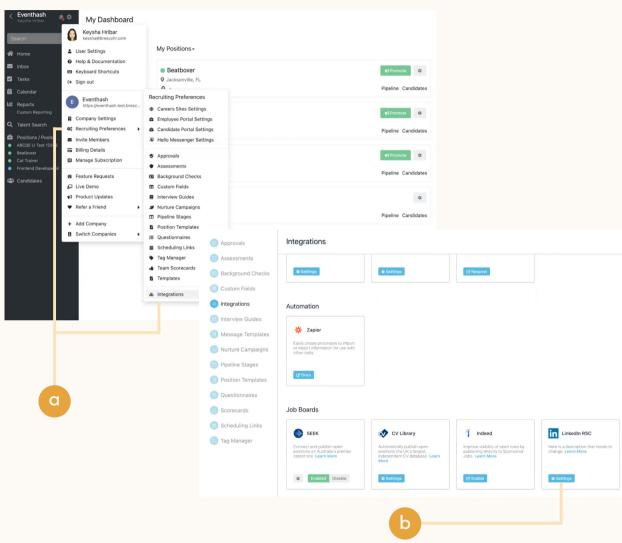



Make more informed decisions

Step 1 of 3 Set up ATS-Enabled Reporting in Breezy.

- From your Breezy dashboard, click on the gear icon and go to "Recruiting Preferences" > "Integrations."
- b Select "LinkedIn RSC." If prompted, sign into LinkedIn.

LinkedIn ATS Integrations → Reporting → ATS-Enabled Reporting



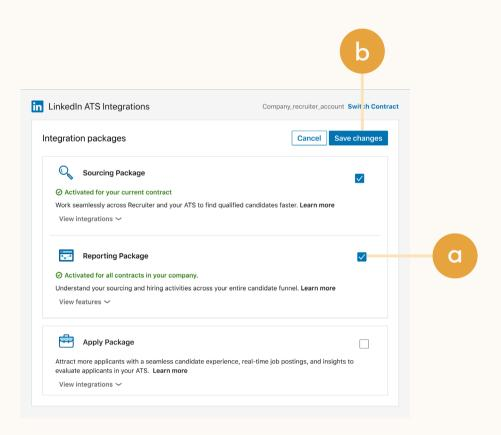



Step 2 of 3

Set up ATS-Enabled Reporting in Breezy.

- a Go to the Onboarding widget. Then check "Reporting Package" to activate ATS-Enabled Reporting.
- b Click "Save changes" to confirm integration activation. Your integration will be turned on at this point.

LinkedIn ATS Integrations → Reporting → ATS-Enabled Reporting

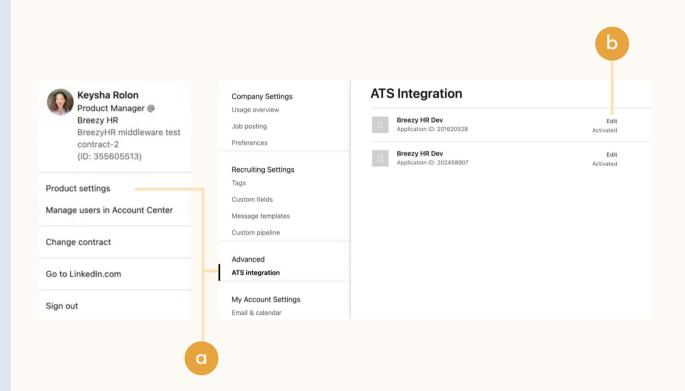





Step 3 of 3 Set up ATS-Enabled Reporting activation in Breezy.

- To confirm your activation, go to
 LinkedIn Recruiter and select "Product
 settings" > "ATS integration."
- b Find Breezy and click "Edit" to confirm your integrations are switched on.

LinkedIn ATS Integrations → Reporting → ATS-Enabled Reporting





Apply package

Apply Connect

Optimize your candidate experience and encourage more job seekers to easily apply. Post your roles in real-time to LinkedIn from Breezy and leverage dynamic LinkedIn profile and application data in Breezy including relevant skills based on the job. Enable applicant notifications to send application status updates automatically to candidates across key stages in the application cycle.



Want this integration? Reach out to your Breezy rep. Or, you can <u>let us know</u> you're interested in this integration.



Get dynamic LinkedIn Profile information



Find qualified applicants faster

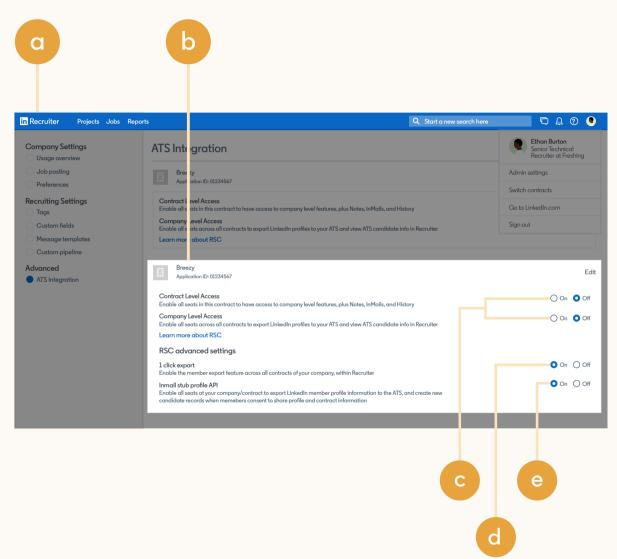


Reduce candidate drop-off

Optional step

Adjust your access settings in Recruiter.

- a Open your LinkedIn Recruiter Admin account in a new tab.
- b Scroll down to your Breezy section.
- **Connect "Contract Level Access," "Company Level Access," or both by clicking "On" for the desired access.
- d Activate 1-click export to quickly transfer simple candidate information to your ATS.
- e Activate the InMail Stub Profile API to create or update profiles in your ATS when a candidate consents to share their contact information with your company via InMail.





Additional resources

Get help setting up and using LinkedIn ATS Integrations at your organization.

Email support

Email us at <u>LTSATSIntegrations@LinkedIn.com</u> for general support and answers.

Request an integration

Want an integration that isn't available yet? Reach out to a Breezy rep or complete the form.

